

The Robotics Challenge is structured as a sumo-style competition. The sumo format will test teams' strategy, engineering design, and programming skills. Teams will bring a fully assembled and programmed robot to compete against others in the tournament until a winner is declared. Two robots will "wrestle" in a *dohyō* (sumo ring) designed for robots. As with human sumo wrestling, the goal of sumo-style robotics is to gain leverage over an opponent and force it out of the ring.

Entry

- Enter as a team of 2 or 3 members.
- Mixed age division teams are allowed. Example: A junior can move up to the intermediate age group, but an intermediate cannot move down to the junior age division.

County Entries

- Each county may submit three teams per age division.
- A total of 9 team entries per county may be submitted for the district contest.

Contest Brackets

- Teams will be randomly selected in contest brackets.
- Each contest will use the Swiss Tournament format. This type of non-elimination tournament guarantees each team a minimum number of matches (more when compared to a single or double elimination tournament). The number of matches will be announced the day of the contest. Teams earn points for match wins and draws. Teams will be randomly paired for their first match. Subsequent pairings are based on a team's points and standings. Teams will be matched with other teams who have the same or nearly the same points. The team with the highest point total at the end of the tournament is declared the winner.

The Robot

- At check-in, the robot will be inspected by contest officials to ensure it meets the guidelines outlined in these rules. The robot will be inspected to ensure it meets all parts, dimensions, weight, programming, and other requirements listed below. If the robot fails to pass the first inspection, the team will be allotted up to 10 minutes to make corrections and resubmit the robot for a second inspection. Failure to meet requirements after a second inspection will result in disqualification from the tournament.
- Requirements/Limitations:
 - The robot must be fully assembled at check-in using all parts. Only the parts on the robot at check-in may be used during the tournament. No additional parts may be brought in or used after check-in. This is to ensure each robot will meet weight restrictions for the duration of the tournament.
 - Teams can reconfigure their robot between matches using only the parts used on their robot presented at check-in.
 - The robot must be entirely constructed from Lego brand manufactured parts. No non-Lego parts of any sort allowed. Pieces must be in its original factory condition (not cut, bent, reshaped, etc.). Only standard Lego construction methods are allowed. Pieces cannot be glued, taped, wired or otherwise

held together.

- Only 1 EV3, NXT, Spike Prime, or Robot Inventor brick can be used in the construction and autonomous control of the robot.
- The robot must be 100% controlled autonomously by the onboard EV3, NXT, Spike Prime, or Robot Inventor brick. No remote controls of any type allowed.
- There is no limit to the number of Lego brand sensors or motors.
- The robot can weigh up to 1.5 kilograms. There is no minimum weight. A tolerance may be given by contest officials.
- Throughout the tournament, and at the beginning of each match, the robot must be able to fit inside a 10"x10" square box. There is no height limit. The robot may autonomously expand to any size once the round starts **and** the 5-second programming delay has expired (see The Program section).
- The robot must not physically separate into pieces. It must remain a single centralized robot throughout the match.
- No pieces can be purposely dropped or placed onto the playing field by the robot that might impede the mobility of its opponent. Robots may not throw anything at its opponent nor drop items onto the playing field. Any part used to purposely entangle the opponent's robot is not allowed. In the event a piece falls off during the round, the judge may elect to remove the piece if he/she deems such action will not impede the progress of the two robots; otherwise, it will remain on the playing field until the end of the round.
- The robot must possess a form of mobility and use that mobility throughout the match. Stationary robots will be deemed disabled (see Scoring).
- The robot cannot have parts or mechanisms that intentionally cause damage to its opponent. Normal pushes, lifts, and collisions are not considered intentional damage.
- No sharp edges or pointed pieces allowed. If the part could easily cause physical damage to a person, the playing field, or the opponent's robot, it is not allowed.
- After the programmed 5-second delay (see The Program section, rule 2 below), the robot must move or attempt to move continuously throughout the match or it will be declared disabled; thus, losing the round.
- The robot must not have any parts or adhesives that adhere, fasten, or somehow secure the robot to the playing surface or its opponent. Sticky substances that might improve traction or grip are not allowed. Tires and other parts of the robot that will come into contact with the playing surface will be tested during inspection using an index card. The robot must not pick up and hold the card for more than 2 seconds.
- The competitor/robot must not use any device, such as jammers or using strobe lights, that may obstruct the control of the opponent robot's operation,
- No powders, gases, or liquids may be stored/used by the robot.
- Robots may be re-inspected at any time during the tournament for any reason.
- Failure to adhere to these rules may result in forfeiture of the match. A second violation will result in disqualification from the tournament as well as forfeiture of all awards and standings.

The Program

- The robot must be pre-programmed to have a 5-second delay after pressing the start button before any physical action by the robot takes place. This delay will allow time for the contestants to back away from the ring so that robot sensors do not detect contestants.
- Every robot's program will be tested for the 5-second delay during inspection and may be re-inspected at any time during the tournament.
- Teams may use any firmware or software language for their EV3, NXT, Spike Prime, or Robot Inventor brick.
- Teams may change or update their program(s) between matches, so long as the team's robot is not currently needed in the staging area or about to compete in a match.

The Playing Field

- The platform in which robots will compete upon will have the following specifications:
 - The substructure will be constructed from MDF, plywood, plastic, or similarly rigid material. Short legs may be fastened to the bottom of the substructure to raise it off the floor.
 - The surface will be a covered printed vinyl material, which will be adhered to the substructure.
 - Total diameter is 42"
 - Top center is white (38" in diameter) with a 2" black border (see Figure 1)
 - The playing field surface will be approximately 2-4" above the arena floor.
 - Two 10"x10" starting boxes will be located 8" from the outer edges of the ring (see Figure 1).
 - Measurements may vary slightly from ring to ring and will have a tolerance of up to $\frac{1}{2}$ ".

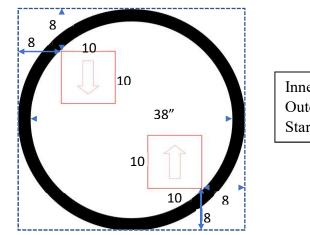
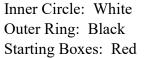


Figure 1. Playing Field Dimensions and Colors



Rounds and Matches

- Within a match, teams will play up to 3 separate rounds. The team that wins the most rounds, wins the match. See Scoring section for further details.
- Teams will be randomly paired in their first match.
- Following a team's first match, they will be paired against teams with similar points using the Swiss tournament program.
- The team with the greatest number of points at the end of the tournament will be declared the winner.
- A round begins at the command of the contest official.
- A round ends in a win/loss/draw when one of the following occurs:
 - One or both robots touch the arena floor
 - When both robots are entangled for 10 seconds
 - \circ When one or both robots is not engaged for 10 seconds
 - A robot has become disabled for 10 seconds
 - A player interferes with the match (gets too close to the ring, touches the ring, touches a robot in play, etc.)
 - A rule has been violated

Scoring

• During a round, a robot may push, shove, lift, grab, or knock over its opponent while attempting to push it out of the ring. Sumo is a game of pushing and leverage, not intentional destruction. Wedges are allowed, because it is a means to gain leverage while pushing an opponent.

- Flipping an opponent onto its side, back, or off the ring is also allowed.
- A team wins a **<u>round</u>** when one of the following occurs:
 - The opposing team's robot, on its own or by force from its opponent, is the first to touch (with any part) the arena floor.
 - \circ The opposing robot becomes disabled and fails to engage for 10 or more seconds.
 - An opposing team member violates a rule.
- A team wins a **<u>match</u>** when it has 1 or more **<u>round</u>** wins than the other team.
- A match draw occurs when both teams have the same win-loss record.

Match Point Values

- A win is worth 2 points
- A bye is worth 2 points
- A draw is worth 1 point
- A loss is worth 0 points

Below are sample round/match scoring scenarios. Note: this does not cover every possibility.

Round	Scenario 1	Scenario 2	Scenario 3	Scenario 4	Scenario 5
1	Team A wins	Team A wins	Draw	Draw	Team B
2	Team A wins	Team B wins	Draw	Draw	Time expires before next round begins
3	Team B wins	Draw	Team A	Draw	n/a
Match Result	Team A wins	Draw	Team A wins	Draw	Team B wins
Points	Team $A = 2$	Team $A = 1$	Team $A = 2$	Team $A = 1$	Team $A = 0$
Awarded	Team $B = 0$	Team $B = 1$	Team $B = 0$	Team $B = 1$	Team $B = 2$

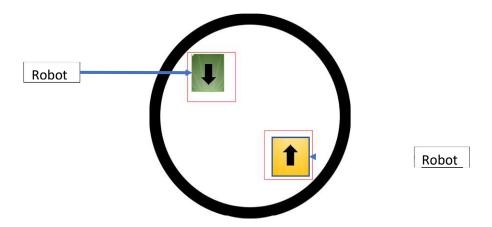
- A piece or pieces of a robot that breaks off the main structure of the robot during a match and lands on the arena floor does not constitute the opponent leaving the arena.
- If both robots become entangled for 10 seconds, or if it is determined that both robots touched the arena floor at the same time, the round will be declared a draw. Entanglement is defined as engaged robots that are not making <u>significant</u> progress toward the edge of the arena.
- Matches will be scored by a single judge. Immediately following a round, any match competitor may challenge the outcome or rule. All challenges must be resolved with the judge and/or contest official prior to the next round beginning. Challenges should be used sparingly, and if abused, contest officials reserve the right to revoke a team's use of future challenges. At the end of the match, once the score card has been signed by both team captains, the results are final and cannot be challenged.
- If a team fails to report to the staging area and/or their assigned ring when called, they will forfeit the match and not be awarded any points. In such cases, the opposing team will be awarded a match win.
- A penalty may be declared by the judge if he/she is witness to unsportsmanlike conduct by a team member or determines a rule has been violated. In such cases, 1 point will be deducted from the team in violation.

Team Procedures

• When announced, teams will bring their robot (powered up and ready to compete) to the designated staging area. Teams that fail to report to the staging area after the third call will forfeit their match.

- Teams will be directed to a playing field and place their robots in one of the two starting squares.
- The team captain will place the robot in its ready position. Other team members must stay in the designated contestant spectator area. Team captains can change between matches if desired.
- Each robot must be placed completely within the 10" x 10" square with the front of the robot facing in the same direction as the arrow. (see Figure 2)
- A contest official will countdown to start the match.
- When the first round begins, the team captain will press the start button on his/her robot and then move to the designated contestant spectator area during the 5-second programming delay. At this point, the robot may not be touched by any team member until the judge announces the results of the round.
 - If there is a false start (one team pushes the button before the other), a restart will be ordered by the judge.
 - If a team false starts a second time within a round, the opposing team will be awarded a round win.
- The judge will monitor the round until it ends.
- The judge will then instruct both team captains to retrieve his/her robot and reset it for the remaining rounds.
- At the conclusion of the match (3 rounds), the judge will announce and record the match results. Both team captains will review and initial the scorecard.
- Depending on the tournament schedule, the team will either proceed to the next playing field, return to the staging area, or to the team holding area.

Figure 2. Robot Placement Example



Other Contest Details

- Teams are only allowed to bring the following:
 - 1 Pre-built, pre-programmed robot (see The Robot section above)
 - 1 empty container to transport robot and/or listed store supplies in
 - Unlimited number of replacement batteries
 - Battery charger
 - 1 power strip
 - 1 laptop or tablet for programming only (no internet access will be provided for teams)
 - Electronic devices used for medical reasons are permitted.
- Teams are NOT allowed to bring the following:
 - Extra Lego parts or pieces
 - Cell phones, except for medical reasons. In such cases, please notify contest officials prior to the contest
 - Food or beverages of any sort.
- Contest officials will not have nor provide any parts, supplies, or computers for teams to borrow/use.
- No communication will be allowed between <u>spectators</u> and <u>teams</u> during the tournament.

- No adults (includes coaches) are allowed on the arena floor once the tournament begins.
- Team-to-team communication is allowed and encouraged.
- If programming or construction problems arise, teams are highly encouraged to communicate and assist one another.
- Tips for inspection:
 - Have your robot powered up and ready.
 - Be ready to demonstrate the required 5-second programming delay.
 - Make sure ALL pieces you may use during the tournament are attached to your robot at check-in.
 - Ensure your robot meets all rules outlined above.
 - Make sure all firmware is up to date prior to the tournament.